1W isolated DC-DC converter

Fixed input voltage and unregulated dual/single output









FEATURES

- Continuous short-circuit protection
- No-load input current as low as 5mA
- High efficiency up to 85%
- I/O isolation test voltage: 3K VDC
- Industry standard pin-out
- SIP package
- IEC62368, UL62368, EN62368 approved

E05_S-1WR3 & F05_S-1WR3 series are specially designed for applications where an isolated (two isolated) voltage is required in a distributed power supply system. They are suitable for: pure digital circuits, low frequency analog circuits, relay-driven circuits and data switching circuits.

		Input Voltage(VDC)	Output		Full Load	Capacitive
Certification	Part No.	Nominal (Range)	Voltage (VDC)	Current(mA) Max./Min.	Efficiency(%) Min./Typ.	Load(µF)* Max.
CE	E0503S-1WR3		±3.3	±152/±15	70/74	1200
	E0505S-1WR3		±5	±100/±10	78/82	1200
	E0509S-1WR3		±9	±56/±6	79/83	470
	E0512S-1WR3		±12	±42/±5	79/83	220
	E0515S-1WR3		±15	±34/±4	79/83	220
	E0524S-1WR3	5	±24	±21/±3	81/85	100
UL/CE/CB	F0503S-1WR3	(4.5-5.5)	3.3	303/30	70/74	2400
	F0505S-1WR3		5	200/20	78/82	2400
	F0509S-1WR3		9	111/12	79/83	1000
	F0512S-1WR3		12	84/9	79/83	560
	F0515S-1WR3		15	67/7	79/83	300
	F0524S-1WR3		24	42/4	81/85	220

Note: *The specified maximum capacitive load for positive and negative output is identical.

Input Specifications					
Item	Operating Conditions	Min.	Тур.	Max.	Unit
	3.3VDC/5VDC output	-	270/5	286/10	
Input Current (full load / no-load)	9VDC/12VDC output		241/12	254/20	mA
	15VDC/24VDC output		241/18	254/30	
Reflected Ripple Current*		-	15		
Surge Voltage (1sec. max.)	5 VDC input	-0.7	-	9	VDC
Input Filter			Capacito	ance filter	
Hot Plug Unavailable					
Note: * Refer to DC-DC Converter Applic	ation Notes for detailed description of reflected ripple cur	rent test metho	od.		

Output Specification	ons					
Item	Operating Condition	าร	Min.	Тур.	Max.	Unit
Voltage Accuracy			See	output regula	ation curve(Fi	g. 1)
Linear Regulation	Input voltage change: ±1%	3.3 VDC output			1.5	%/%
		Other output			1.2	
		3.3VDC output		15	20	
Load Regulation	10%-100% load	5VDC output		10	15	%
	9VDC output		8	10		

MORNSUN®

MORNSUN GUANGZHOU SCIENCE & TECHNOLOGY CO.,LTD.



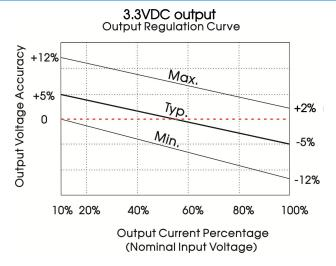
		12VDC output		7	10	% mVp-p
Load Regulation	10%-100% load	15VDC output		6	10	
		24VDC output		5	10	
D		Other output		30	75	
Ripple & Noise*	20MHz bandwidth 24VDC output	24VDC output		50	100	
Temperature Coefficient	100% load	100% load				%/℃
Short-circuit Protection					self-recovery	, ,
Note:* The "parallel cable" method is used for Ripple and Noise test, please refer to DC-DC Converter Application Notes for specific information.						

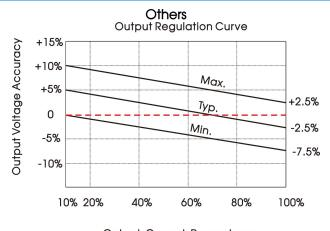
General Specification	าร					
Item	Operating Conditio	ns	Min.	Тур.	Max.	Unit
Isolation	· · ·	Input-output Electric Strength Test for 1 minute with a leakage current of 1mA max.				VDC
Insulation Resistance	Input-output resistar	nce at 500VDC	1000			ΜΩ
Isolation Capacitance	Input-output capac	Input-output capacitance at 100kHz/0.1V			_	pF
Operating Temperature	Derating if the temp	Derating if the temperature ≥85°C(see Fig. 2)			105	
Storage Temperature			-55		125	
O T	T 05%	3.3VDC output	-	25	-	°C
Case Temperature Rise	Ta=25°C	Id=25 C Others	-	15		
Pin Soldering Resistance Temperature	Soldering spot is 1.5	Soldering spot is 1.5mm away from case for 10 seconds			300	
Storage Humidity	Non-condensing	Non-condensing			95	%RH
Switching Frequency	100% load, nominal	100% load, nominal input voltage			-	KHz
MTBF	MIL-HDBK-217F@25°	C	3500		-	K hours

Mechanical Specifications				
Case Material	Black plastic; flame-retardant and heat-resistant (UL94 V-0)			
Dimensions	19.65 x 6.00 x 10.16mm			
Weight	2.1g(Typ.)			
Cooling methods	Free air convection			

Electromagnetic Compatibility (EMC)					
Emiladana	CE	CISPR32/EN55032	CLASS B (see Fig. 4 for recommended circuit)		
Emissions	RE	CISPR32/EN55032	CLASS B (see Fig. 4 for recommended circuit)		
Immunity	ESD	IEC/EN61000-4-2	Air ±8kV , Contact ±4kV perf. Criteria B		

Typical Characteristic Curves



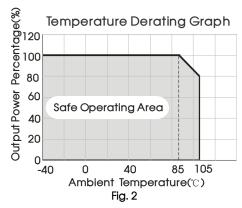


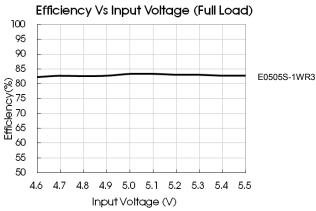
Output Current Percentage (Nominal Input Voltage)

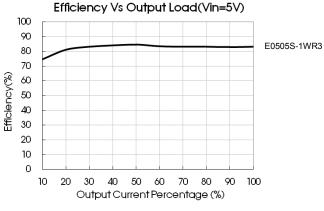
Fig. 1

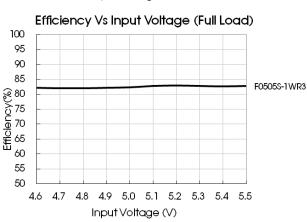
MORNSUN®

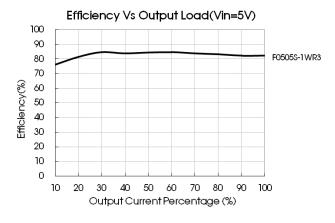
MORNSUN GUANGZHOU SCIENCE & TECHNOLOGY CO.,LTD.









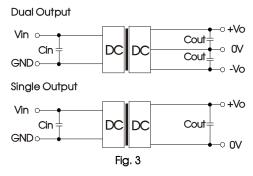


Design Reference

1. Typical application circuit

Input and/or output ripple can be further reduced, by connecting a filter capacitor from the input and/or output terminals to ground as shown in Fig. 3.

Choosing suitable filter capacitor values is very important for a smooth operation of the modules, particularly to avoid start-up problems caused by capacitor values that are too high. For recommended input and output capacitor values refer to Table 1.

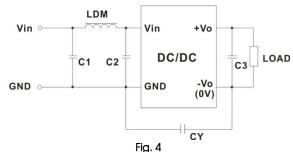


Recommended capacitive load value table (Table 1)

Vin (VDC)	Cin (µF)	Single output (VDC)	Cout (µF)	Dual output (VDC)	Cout (µF)
5	4.7	3.3/5	10	±3.3/±5	4.7
		9/12	2.2	±9/±12	1
		15/24	1	±15/±24	0.47



2. EMC (CLASS B) compliance circuit



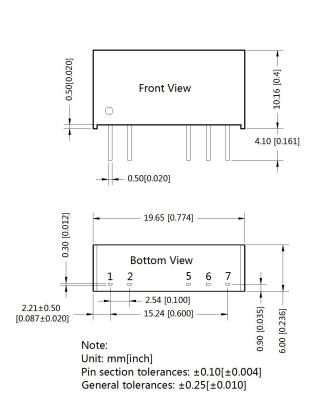
EMC recommended circuit value table (Table 2)

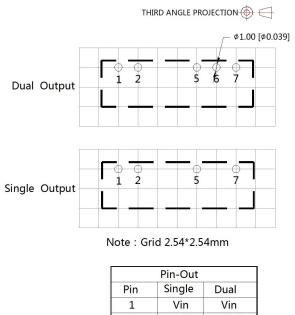
	Output v	oltage (VDC)	3.3/5/9	12/15/24
		C1/C2	4.7µF /25V	4.7µF /25V
Input voltage 5VDC	ge	CY	-	1nF/4KVDC VISHAY HGZ102MBP TDK CD45-E2GA102M-GKA
	C3		Refer to	o the Cout in table 1
		LDM	6.8µH	6.8µH

Note: In the case of actual use, the requirements for EMI are high, it is subject to CY (CY:1nF/4KV).

3. For additional information please refer to DC-DC converter application notes on www.mornsun-power.com.

Dimensions and Recommended Layout





Pin-Out				
Pin	Single	Dual		
1	Vin	Vin		
2	GND	GND		
5	0V	-Vo		
6	No Pin	0V		
7	+Vo	+Vo		



Notes:

- 1. For additional information on Product Packaging please refer to www.mornsun-power.com. Packaging bag number: 58200001;
- 2. If the product is not operated within the required load range, the product performance cannot be guaranteed to comply with all parameters in the datasheet;
- 3. The maximum capacitive load offered were tested at input voltage range and full load;
- 4. Unless otherwise specified, parameters in this datasheet were measured under the conditions of Ta=25°C, humidity<75%RH with nominal input voltage and rated output load;
- 5. All index testing methods in this datasheet are based on our company corporate standards;
- 6. We can provide product customization service, please contact our technicians directly for specific information;
- Products are related to laws and regulations: see "Features" and "EMC";
- 8. Our products shall be classified according to ISO14001 and related environmental laws and regulations, and shall be handled by qualified units.

MORNSUN Guangzhou Science & Technology Co., Ltd.

Address: No. 5, Kehui St. 1, Kehui Development Center, Science Ave., Guangzhou Science City, Huangpu District, Guangzhou, P. R. China Tel: 86-20-38601850 Fax: 86-20-38601272 E-mail: info@mornsun.cn www.mornsun-power.com

MORNSUN®

MORNSUN GUANGZHOU SCIENCE & TECHNOLOGY CO.,LTD.